

ELM 100-600

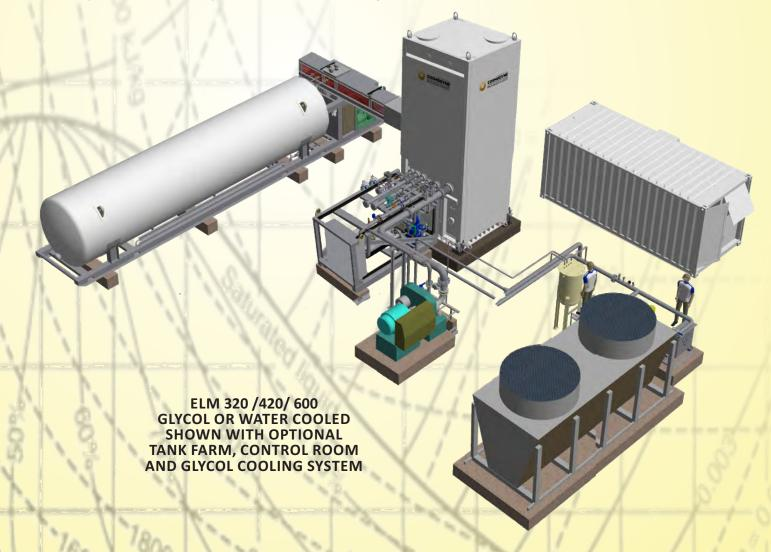
PRODUCT CATALOGUE

O₂/N₂/AR LIQUEFIERS

The ELM is designed to maximise Nitrogen purity and recovery. The ELM plants are designed specifically to meet the challenge of ever-increasing global power and fuel costs while maintaining the high reliability and mobility of a modular design that is container shipable.

This innovative plant is built to meet the highest industrial gas safety and quality standards to ensure flawless and reliable performance under the most severe operating conditions.

Structurally ideal for emerging markets and remote locations, the ELM plants' phenomenal efficiency makes it equally suitable for more long-term production applications.



ELM SERIES 100-600





Barometric Press 14.7 psia

Dry bulb 26 °C / Nm³/hr defined at 0°C 1 Atms

RH, % 70 % / Multiple different split modes are possible

Wet Bulb 22.72 °C Outlet product temperature= saturated liquid at pressure

Cooling water 29 °C Oxygen/argon liquefier can also produce N2 liquid in any split mode

		NITROGEN			ARGON		OXYGEN] /////////////////////////////////////	
	FEED TEMPERATURE	36				36		36			°C
	FEED PURITY	5ppm O ₂				99.995%	ARGON	99.6% O ₂			
	FEED PRESSURE	5 Min	6	8	16 Max	4 Min	16 Max	0.5 Min	5	16 Max	BARG
///	///////////////////////////////////////	///////////////////////////////////////	/								
ELM100	PRODUCTION	3.1	3.2	3.3	3.8	4.5	6.6	3.2	3.4	3.83-	METRIC TON/DAY
		102	107	110	127	105	154	93	100	112	Nm³/hr
	POWER	112	112	112	112	112	112	112	112	112	KW
	SPECIFIC POWER	1.10	1.05	1.01	0.89	1.06	0.72	1.20	1.11	1.00	Kwh/Nm³
ELM130	PRODUCTION	3.9	3.96	4.05	4.4	5.6	7.9	3.8	4.2	5.0	METRIC TON/DAY
		130	132	135	146	131	185	111	121	146	Nm³/hr
	POWER	134	134	134	134	134	134	134	134	134	KW
	SPECIFIC POWER	1.03	1.01	0.99	0.91	1.02	0.72	1.20	1.11	0.91	Kwh/Nm³


			NITDOOFN	ADC	ON	OXYGEN			i/////////////////////////////////////	
///	0005		NITROGEN	ARC	NO	OXTGEN				
///	C995		36	36		36				
///	TEMPERATURE			22 22 72/	450011	22.224.2			°C	
///	FEED PURITY	5ppm O ₂			99.995%	ARGON	99.6% O ₂			
///	FEED PRESSURE	0.03 Min	7.0	16 Max	4 Min	16 Max	0.5 Min	5	16 Max	BARG
///										
0	PRODUCTION	6.6	7.3	8.6	8.2	13.5	6.1	8.2	9.7	METRIC TON/DAY
ELM200		219	255	286	192	315	212	238	282	Nm³/hr
	POWER	237	237	237	237	237	237	237	237	KW
ш	SPECIFIC POWER	1.08	0.93	0.83	1.24	0.75	1.12	1.00	0.84	Kwh/Nm³
	PRODUCTION	8.8	9.8	11.5	11.0	18.1	8.2	10.9	13.0	METRIC TON/DAY
320		280	326	365	245	403	271	304	360	Nm³/hr
ELM320	POWER	304	304	304	304	304	304	304	304	KW
Ш	SPECIFIC POWER	1.08	0.93	0.83	1.24	0.75	1.12	1.00	0.84	Kwh/Nm³
		40.0	13.1	45.4	45	0.4	40.0	440	47.0	
2	PRODUCTION	12.3	1011	15.4	15	24	10.9	14.6	17.3	METRIC TON/DAY
4		390	436	489	328	539	363	406	482	Nm³/hr
ELM420	POWER	410	410	410.0	410	410	410	410	410	KW
	SPECIFIC POWER	1.05	0.94	0.84	1.25	0.76	1.13	1.01	0.85	Kwh/Nm³
0	PRODUCTION	15.3	15.3	18.0	17	28	15.2	17.1	20.2	METRIC TON/DAY
ELM500		500	500	560	376	618	477	466	552	Nm³/hr
	POWER	525	465	465.0	465	465	525	465	465	KW
ш.	SPECIFIC POWER	1.05	0.93	0.83	1.24	0.75	1.10	1.00	0.84	Kwh/Nm³
	PRODUCTION	17.5	19.9	23.4	22	37	16.6	22.2	21.1	METRIC TON/DAY
09		583	662	741	498	818	550	617	617	Nm³/hr
ELM600	POWER	577	577	577.2	577	577	577	577	497	KW
ш	SPECIFIC POWER	0.99	0.87	0.78	1.16	0.71	1.05	0.94	0.81	Kwh/Nm³

ELM O₂/N₂/AR LIQUEFIERS

COSMODYNE PACKAGED PLANTS

Oxygen, Nitrogen or Argon Liqueifier. The Oxygen and Argon Liqueifiers has an independent Nitrogen refrigeration loop, The Oxygen liqueifier can seamlessly make both Liquid Nitrogen and Oxygen in any split, and can act as a pipeline skimmer, when the pipeline demand is high the liqueifier will produce Liquid Nitrogen instead of Oxygen.

The Plant is highly packaged with a modular design that is container shippable. This innovative plant is built to meet the highest industrial gas safety and quality standards to ensure flawless and reliable performance under the most severe operating conditions.



ELM 100 / 130 / 200 / 250 AIR COOLED

Standard Equipment and Features

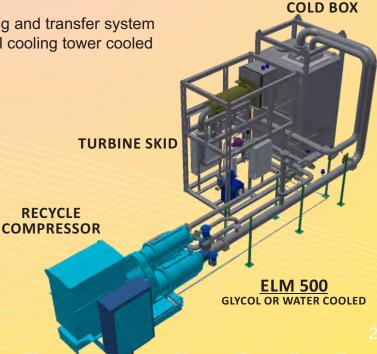
- High-performance ACD low bearing loss roller element bearing turbo expander
- Cartridge-style rotating element for easy removal and installation
- Roller element bearings allow excellent loss-of-power protection for rundown: ideal for unreliable power
- Efficient, reliable oil free centrifugal or dry screw compressors
- Ships as three standard ISO containers to minimize transportation expense
- Complete with all interconnecting piping and electrical systems, ready for installation
- State of the art control system
- Designed to allow unattended night shift operation, remote optimization, problem solving
- Remote start-up as well as un-attented startup
- Siemens S7 PLC Fully automatic digital process-control system with PC Based HMI with touch screen
- Choice of 50 or 60 Hz power systems

Options and Accessories

- CE compliance
- Dual product options available
- Factory cold performance Test
- ISO container Control Room
- Integrated product storage, high pressure pumping and transfer system.
- Air cooled, evaporative water cooled or dry glycol cooling tower cooled



ELM500 ASSEMBLY



COLD BOX





GLYCOL OR WATER COOLED

SHOWN WITH OPTIONAL TANK FARM, CONTROL ROOM AND GLYCOL COOLING SYSTEM



TURBINE SKID



POWER PANEL



PLC PANEL





ACD TURBINE WITH LUBE OIL AND SEAL GAS SYSTEMS




BRAZED AL HEAT EXCHANGER AND PIPING

ELM PRODUCT HANDLING AND STORAGE SOLUTION



Cosmodyne Packaged Plants offers a liquid storage, pumping and cylinder filling solutions. The innovative, skid-mounted system is engineered for the safe and efficient storage of liquid Oxygen and liquid Nitrogen in low pressure horizontal tanks. The package facilitates remote process monitoring, automatic pump cooldown and loss of prime protection, inventory control, liquid pump transfer to road tankers, high pressure pumping and vaporization for cylinder filling, as well as off-specification liquid disposal. The system can incorporate the dual product liquifiuers, seamlessly making N₂ and O₂ or N₂ and Argon

Efficient
Versatile,
Moveable
Safe
Cost- effective



- Safe shipping and rapid deployment / relocation
- Ships in standard 45 foot high-cube containers
- Eliminates expensive on-site engineering and labor
- Interface skid provides product piping insulation
- Flexible product connections to all the skids
- Single point electrical connection
- Single point control connection
- Lighting included
- Remote dial in for: problem solving; quality control and production trending
- IP55 dual door waterproof enclosures
- PLC automatic cool down and loss of prime detection for all pumps
- VFD control for the transfer pumps
- Rigorous testing at the point of manufacture
- Flawless and rapid commissioning in challenging or remote locations
- Independent control from main ASU plant PLC HMI
- Each Tank has a touch-screen HMI
- Safety as a priority, the system includes safety and vent valves
- Easy access for equipment maintenance
- The Oxygen pumps are fitted with Stainless Steel 6mm blast shields
- The tanks utilize gravity filling with vapor return lines to the plant to minimize transfer and flash losses

ELM PRODUCT HANDLING AND STORAGE SOLUTION



CUSTOMIZABLE SCOPE:

- A interface skid to tie all components together, for one or two tanks, transfer pumping skid, high pressure pump,
 HP vaporizer for cylinder filling and a dump vaporizer
- 25 /50 /75/ 100 m3 vacuum + perlite insulated horizontal type storage tank designed to ASME sec. VIII div. I Ed.2010 with "U" stamp certification. PED as a option
- ACD transfer pumps with VFD controls for road tanker or VIE filling
- ACD P2K cylinder-filling pump for cylinder filling features a vertical pump with a dual wrist-pin bearing design,
 allowing higher rod loading and greater drive-end life. Vacuum jacket at cold end minimizes the losses
- Customizable Vaporisers for Customer pipeline backup or HP Cylinder filling requirements
- A state-of-the-art Siemens PLC Control System with HMI touch-screen Electrical and PLC panels.
- Tank has a pressure build-up coil to allow for pressure decants from the tank if necessary
- A VFD transport pumps
- Insulated Pump suction lines with aluminum weather-proof jacketing
- Independent liquid feed lines are provided to all pumps, facilitating separate operation of the Transfer pump and
 Cylinder Filling pump
- Interface between the plant PLC and the tank PLC system so that both systems can be viewed from either location
- The PLC includes the automatic cool down protection, loss of prime on both pumps as well as the tank level and
 pressure indication
- HMI screen incorporate a sun shield for easy viewing in bright environments
- The design includes safe disposal of liquid from safety and vent valves
- Easy access for equipment maintenance











Cosmodyne is a world leader in the design and manufacture of air-separation plants SINCE 1977, Each Cosmodyne system is designed and built to rigorous standards of quality and workmanship developed from nearly a half century of experience. From proposal to installation, our sales, engineering, manufacturing and field service personnel continually demonstrate our commitment to customer satisfaction.





This commitment does not end with delivery – our field service staff are ready to serve you

24 hours a day, wherever you are. With over 450 functioning plants around the world we continue to set the industry standard for design, manufacture, sales and field-service.



Cosmodyne offers a wide range of plants under 300 metric ton/day. This brochure covers the smaller plants under 31 metric ton per day. Please contact us for any requirement over 31 metric ton/day





For enquires please contact

General Manager Senior Engineer : Bruce Van Dongen : Rohit Batarakhaye |Email: <u>vandb@cosmodyne.com</u> |Email: batar@cosmodyne.com |Cell: (+27) 082-555-4928 |Cell: (+91) 942-919-8210

www.cosmodynepackagedplants.com





